# JUNIOR BIBLE TEACHER For Teachers of Children

For Teachers of Children
Ages 9 Through 11



WINTER 2023=24 December January February Vol. 2 No. 1

# **Junior Bible Teacher** +

# **WINTER QUARTER**

# December 2023, January, February 2024

How to Use <i>Junior Bible Teacher</i> <sup>+</sup>	2
LIVING IN CHRIST	
UNIT I: New Life in Christ	
Dec. 3 — Live for Christ—Phil. 1:12-26	5
Dec. 10 — Knowing Jesus—Phil. 3:7-21	8
	11
Dec. 24 — The Light of Christmas (Christmas)—John 1:1-5; Eph. 5:1-2, 6-14	14
UNIT II: Transformed Lives in Christ	
	18
Jan. 7 — God's Workmanship—Eph. 2:1-10	
Jan. 14 — In God's Family—Eph. 2:11-22	
Jan. 21 — United by Jesus—Eph. 4:1-16	
	30
UNIT III: Lives Worthy of Christ	
Feb. 4 — Spiritual Armor—Eph. 6:10-24	
Feb. 11 — Jesus Is the Greatest of All—Col. 1:15-28	
	40
Feb. 25 — Forgive and Accept—Phm. 1:4-21	43
Bonus Activities	46



**Editor in Chief:** 

Kenneth Sponsler

Writers: Erin King, Melissa Main, Laura Thomas

\*shipping and handling extra

ISBN 978-1-64495-482-9

Price: \$4.89 per quarter\*

Edited and published quarterly by

THE INCORPORATED TRUSTEES OF THE GOSPEL WORKER SOCIETY UNION GOSPEL PRESS DIVISION

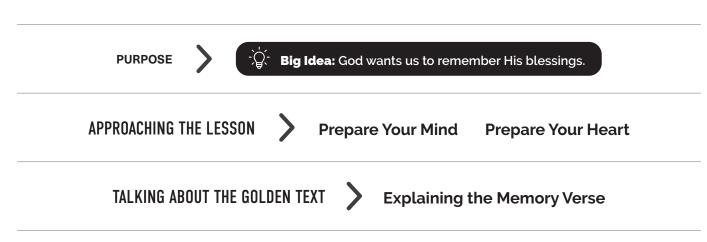
Rev. W. B. Musselman, Founder

### Dear Junior Teacher,

Welcome to *Junior Bible Teacher*<sup>+</sup>! As witnesses for Christ in a changing world, we have to think creatively about how we minister, while still holding firmly to the Word of Truth. Our Plus Series contains the same robust Bible lessons and background information that you love, but they have been carefully crafted to help you excite your students to learn God's Word.

## Here are a few old favorites reimagined:


- The **Big Idea** is the main point of the lesson (replacing the Purpose).
- **Prepare Your Mind** and **Prepare Your Heart** will prepare you to teach with background information and a short devotional (replacing Approaching the Lesson).
- Explaining the Memory Verse explains the Scripture in language familiar to juniors (replacing Talking about the Golden Text).



**Please note:** After prayer and careful consideration, we are reinstating the Scripture Lesson Text blocks in the following publications beginning with Summer Quarter 2024: *Beginner Bible Teacher+*, *Primary Bible Teacher+*, *Junior Bible Teacher+*, *Junior Bible Class+*, *Intermediate Bible Teacher+*, and *Intermediate Bible Class+*. Our customers' satisfaction is very important to us. If you would like a supplement of the Scripture blocks for the above publications for Summer Quarter 2023 through Spring Quarter 2024, you can download them from our website at www.uniongospelpress.com, email customerservice@uniongospelpress.com, or call 1-800-638-9988.

#### Here are some new features:

- **Introductory pages** for each unit will point toward the quarter's major themes.
- Supplies and Prepare the Room give teachers all the practical information they need to prepare for class time.
- The Conversation Starter helps you kick off your class and get your students invested in the lesson.
- Discussion Questions help students engage with the Scriptures intellectually and emotionally throughout the lesson. These questions appear in both the class and teacher books.
- Teacher Tips in the lesson will give you quick tips on how to involve your students or deal with difficult subject matter.
- Just Curious prepares you to respond to questions students might ask about the lesson.
- **Prop Prompt** symbols notify you when to use a prop in the supply list at the beginning of the lesson. All props and supplies are in **bold** the first time they appear.
- Action symbols help you see opportunities to invite your class to take part in the lesson.
- The **Activity** helps juniors get their energy out while thinking about the lesson.
- The Big Question addresses common doubts or fears junior students might have about God and His Word from a biblical worldview.
- **Next Steps** help your students apply the lesson to their lives.
- **Prayer Points** give teachers some prompts to pray for the students.
- The Christ Focus encourages thought about how the Scripture passage and lesson point to our loving Savior.
- Bonus activity pages for your students will be included each quarter as supplements in the back of this book.



#### KEY:

**Teacher Tips** 





**Prop Prompts** 



Actions



**Discussion Questions** 



Here's a peek at the new Junior Bible Class<sup>†</sup>:

- The Big Idea helps the student focus on the main point of the lesson.
- **Discussion Questions** are interjected within the Bible lesson to help students engage with the Scriptures intellectually and emotionally.
- The **Big Question** addresses common doubts or fears junior students might have about God and His Word from a biblical worldview.
- The **Christ Focus** encourages thought about how the Scripture passage and lesson point to our loving Savior.
- Talk About It prompts students to engage Christian adults in their life in conversation about God's Word.

# **UNIT I:**

# **New Life in Christ**

**Lesson 1: Philippians 1:12-26** 

Live for Christ

Lesson 2: Philippians 3:7-21

**Knowing Jesus** 

Lesson 3: Philippians 4:4-18

I Can Do All Things


Lesson 4: John 1:1-5; Ephesians 5:1-2, 6-14

The Light of Christmas (Christmas)

When Christmas comes around, we tend to be more considerate, conscientious, and caring. Your students look forward to Christmas break to spend time with friends and family and away from the schoolbooks. Help your students focus on the reason Jesus came—to bring us new life. Take every opportunity to show them the light of Christ that was introduced to the world that day He was born to save us. Pray for your students to be responsive to the gospel. Creatively and clearly explain the whole gospel of Jesus. Show them how to know and live for Him.







# **Live for Christ**

**Lesson Text: Philippians 1:12-26** 



Christ shall be magnified in my body, whether it be by life, or by death (Philippians 1:20).





Big Idea: Living for Jesus should be our number one desire our whole life.

# **Prepare Your Mind**

Paul was imprisoned in Rome around A.D. 60-61. That would have placed him in Rome while Nero was emperor. Nero was infamous for persecuting Christians, especially after a fire destroyed much of Rome in A.D. 64. Nero blamed the Christians, but he may have torched the city himself and simply used Christians as a scapegoat. Many historians believe that Nero had Paul put to death a few years after Paul had written the epistle known as the book of Philippians. Early church tradition also holds that Nero crucified Peter upside down but beheaded Paul since he was a Roman citizen. God prepared Paul to die for the sake of Christ. Paul desired to be with Christ while also longing to keep ministering to God's people.

# Supplies

- grapes
- · clear, carbonated drink, water
- · two clear cups
- · world map
- magnifying glasses
- coins

# **Prepare Your Heart**

Some people were trying to stir up trouble for Paul while he was in chains, but he chose to look at the bigger picture. He saw that Christ was being preached, even though some people had false motives. When faced with difficulties, you might ask, "What good can come of this painful situation?" Remember, God often turns problems into opportunities that can be used for His glory (Rom. 8:28). For example, salvation was accomplished through Jesus' death on the cross. God used Jesus' suffering to bring us eternal life. When faced with chains and an uncertain future, Paul chose to rejoice and trust in the Lord. His example in the face of hardship is an encouragement for us to rejoice and trust the Lord through our struggles.

# Prepare the Room

Place grapes, a cup of clear, carbonated drink, and a cup of water on a table.



#### **Conversation Starter**

What will happen if I drop grapes in water? ( Drop grapes in cup of water.) What if I drop grapes in a carbonated drink? ( Drop grapes in a cup of carbonated drink.)